

Journal of Rock Mechanics and Tunnelling Technology (JRMTT) 27 (2) 2021 pp 121-134

Available online at www.isrmtt.com

A New Cuttability Index for Performance Prediction of Continuous Miner

> Kaushik Dey*,C. Uday Kumar Indian Institute of Technology, Kharagpur, India *E-mail: kausdey@mining.iitkgp.ac.in

ABSTRACT

Continuous miner is the latest technology used for enhanced production from underground coal mines. However, currently no reliable tools for the prediction of performance of continuous miner is available. The available cuttability indices are mainly developed for the prediction of performance of road headers. Currently the same are being used for the continuous miner also. However, road headers are mainly designed for hard rock excavation and thus their design and performance are quite different from the continuous minor.

In this research work, the existing cuttability indices for road headers are reviewed. In considerations of the same, the parameters influencing cutting performance of a machine is enumerated. The influencing parameters are divided into three categories, namely, rockmass parameters, machine parameters and application parameters. Field and laboratory experiments are carried out for generating a database for the rock properties, machine properties and application parameters. However, all the continuous miners monitored for the performance study are of similar model and thus, no variation observed in the machine parameters. Application parameters are also found same as the operating dimensions of the bord and pillar mining is found similar for all the cases. The dependency of individual parameters are established through regression analysis. The cuttability index is established through conditional multivariate analysis. The cuttability index developed is correlated with the performance observed and a model is proposed to estimate the production from the continuous miner. This model is strictly valid for the experimented machine and application parameters. The similar procedure may be used for developing similar model for the other machines.

Keywords: Continuous miner; Cuttability index; Performance prediction; Rock mass classification

1. INTRODUCTION

The largest coal producing countries like China, USA and Australia are producing coal from underground mining with respect to their total production at 95%, 33% and 20% respectively (World Coal Association, 2014). India is ranked third in world coal production with just 6.74% share of coal production from UG mines as in the financial year 2016-17 (Mukerjee and Pahari, 2019). Due to the depletion of near surface deposits as well as non-availability of lands for surface mining, underground mining is being emphasized to cater country's coal demand. As the drilling and blasting methods of winning coal is cyclic in nature, it is difficult to achieve higher productivity (Sen et al., 2000). Therefore, the deployment of continuous coal winning machines namely, shearer, coal cutting machines, coal plough and continuous miner, is felt essential to

increase the production rate from underground collieries in India. In the beginning of this millennium, efforts are made to search for applicability of these continuous coal-winning machines. In the year 2002, first time a continuous miner was deployed on experimental basis (Uday Kumar, 2015). After a run of almost two decades, the continuous miner is well accepted in coal mining sector due to its high production rate. However, it is essentially required to establish a technical understanding about the performance of continuous miner based on the geo-mining conditions. In this context, it is logical to establish a suitable cuttability index to predict the performance of continuous miner. In this paper, the existing cuttability indices are reviewed and a new cuttability index for continuous miner is proposed. A new relationship is also proposed to predict the output from continuous miners using the new cuttability index.

2. STATE OF THE ART

Development of continuous miner was initiated in 1870s and was continued to mark a new paradigm in mining system (Dey and Ghose, 2009). Continuous miner is basically a rock-cutting machine which cuts the rock on the rotation of its cutter head. Mechanized rock cutting enables the users to accelerate developmental excavation at reduced cost. However, selection of a mechanized rock cutting system must be guided through – (i) understanding of the characteristics of rockmass, (ii) required product characteristics (mainly, size and grade) and (iii) deployment of suitable equipment (especially, the excavating machine) (Dey, 1999). Thus, design consideration of a cutting system should have two basic elements – the machine and the rockmass (Dey and Ghose, 2011). Rockmass is a natural component in the earth's crust and hence immutable, while a machine is the product of human ingenuity and can be modified to suit a specific requirement (Eskikaya and Tuncdemir, 2007). Therefore deployment/selection of continuous miner depends on its interaction with the rock mass. The understanding of this cutter-rock interaction is termed as "Cuttability". "Cuttability" can be defined as the easiness to cut for a particular cutter-rock interaction. Thus, "Cuttability" of a continuous miner is influenced by (i) rock/rock mass parameters, (ii) machine parameters and (iii) the type of application, as given in Table 1.

Rock/Rock mass Parameters	Machine Configuration	Type of Application		
Moisture content, density, brittleness, unconfined compressive strength, point load index, Young's modulus, specific fracture energy, toughness index, tensile strength, sonic velocity, abrasivity, volumetric joint count, and stickiness of material	rake angle, attack angle, clearance angle and tip angle, pick lacing, type of pick number of picks, tip	length, height and width of operating area, operator skill, specific requirements dry/wet, fragmentation		

Table 1- Parameters influencing cuttability (Dey and Ghosh, 2010)

A number of researchers proposed different rock mass classification approach to define cuttabaility of different excavation systems. Some of the notable rock mass classification systems are - discontinue strength classification (Franklin et. al., 1971), rippability rating chart (Weaver, 1975), excavation index (Kirsten, 1982), geological factors rating scale (Minty and Kearns, 1983), engineering classification of coal measures (Scoble and Moftuoglu, 1984), rippability chart (Singh et. al., 1986), excavatability index rating scheme (Hadjigeorgiou and Scoble, 1990), diggability

index (Karpuz, 1990), revised excavatability graph (Pettifer and Fookes, 1994), and cuttability index (Dey and Ghose, 2008).

Continuous miner is a machine, which utilized a cutter head mounted on a boom and fitted with a number of point attack picks. This machine is resembled to the road header, a common machine used for rock excavation in hard rock tunnels. Therefore, a detailed review of the cuttability indices for Roadheader is as follows:

Based on the rock toughness and power, a performance prediction model was proposed for DOSCO-III roadheader deployed in coal measure rocks as shown in Figure 1 (Farmer, 1980). Farmer (1980) defined rock toughness as –

$$RT = \frac{\sigma_c^2}{E} = \frac{N \eta}{L^*}$$
(1)

where

RT =rock toughness (MPa),

N =power (kW),

 $\eta = efficiency,$

 $L^* =$ production (bcm/h),

E = Young's modulus (GPa), and

 σ_c = unconfined compressive strength (MPa).

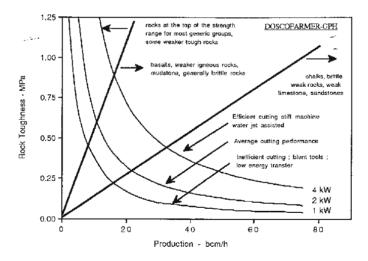


Figure 1 – Relationship between production and rock toughness (Farmer, 1986)

Roxborough (1987) developed a laboratory based core cutting test setup to estimate specific energy of cutting test and proposed a selection criterion for heavy and medium weight road headers (Table 2).

Upper value of laboratory specific energy (MJ/m ³)				
Heavy weight machine	Medium weight machine	Generalized cutting performance		
25-32	15 - 20	Machine can cut economically, if occurs in thin bed (< 0.3 m)		
20-25	12 - 15	Poor cutting performance Point attack tool may be more beneficial and low speed cutting motor will improve stability.		
17 – 20	8-12	Moderate to poor performance For abrasive rocks frequent pick change is required.		
8-17	5-8	Moderate to good cutting performance with low machine wear		
< 8	< 5	High advance rate and high productivity		

Table 2 - Selection of roadheader based on specific energy test (Roxborough, 1987)

Bilgin et al. (1988) proposed a rock mass cuttability index (RMCI) using UCS and rock quality designation (RQD) as –

$$RMCI = \sigma_c \left(\frac{RQD}{100}\right)^{2/3}$$
(2)

where

RMCI = rock mass cuttability index (kg/cm²), RQD = rock quality designation (%), and σ_c = unconfined compressive strength (kg/cm²).

A statistical correlation was established between the instantaneous cutting rate (in bcm/hr) of a roadheader with RMCI and motor power of the machine as given below:

$$ICR = 0.28 \times P \times 0.974^{RMCI} \tag{3}$$

where

P = motor power (HP), and ICR = Instantaneous cutting rate (bcm/h).

The performance of a roadheader was defined by Gehring (1989) as -

$$L^* = \frac{\kappa}{\sigma_c} N \tag{4}$$

where

 L^* = production or cutting performance (bcm/h),

N =cutter head power (kW),

- *k* = a factor for consideration of relative cuttability or tuning effect between road header and rock, and
- σ_c = unconfined compressive strength (MPa).

Further, Gehring (1989) established a relationship between ICR and rock uniaxial compressive strength (UCS) for a milling type roadheader with 230kW cutter head power and an Alpine Miner (AM-100) ripping type roadheader with 250kW cutter head power(Kirsten, 1982; Minty and Keams, 1983; Pettifer and Fooks, 1994; Ebrahimabadi et al., 2011) as given below:

$$ICR = \frac{719}{c^{0.78}} \quad \text{(for ripping type roadheaders)} \tag{5}$$
$$ICR = \frac{1739}{c^{1.13}} \quad \text{(for milling type roadheaders)} \tag{6}$$

where

ICR = cutting performance (bm^3/h). *C* = uniaxial compressive strength (MPa), and

For a roadheader model VASM-2D; Gehring (1992)^[25] modified the previous model as:

$$L^* = \frac{k_1 \times k_2 \times k_3}{\sigma_c} N \tag{7}$$

where

 k_1 = relative cuttability of intact rock and,

- = 6 for very tough and plastic rock,
- = 7 for tough and plastic rock,
- = 8 for average rock,
- = 9 for brittle rock,
- = 10 for very brittle rock, and
- = 10 15 for coal,

 k_2 = influence of discontinuity such as joint, bedding plane etc.

= 1 for massive and discontinuity distance > 25 cm,

= 1.5 - 2 for layered/fissured, thinner bed rock, discontinuity 10 - 25 cm, and

= 2.5 for layered/fissured/interbedded rock discontinuity <5 cm.

 k_3 = influence of specific cutting condition and is a function of no sumping, cutting height, cuter head oscillation, pick array, pick shape. However, for roadheaders, its value ranged from 3.5 - 4.5.

Rostami et al. (1994) adopted the full-scale linear cutting tests in optimum conditions using real life cutters to obtain the specific energy value. The accepted correlation was established between ICR with power of the machine, specific energy (Hedjigeorgiu and Scoble,1990; Karpuz, 1990; Pettifer and Fookes, 1994; Ebrahimabadi et al., 2011). Rostami et al. (1994) also pointed out that 'k' value was changed in the ranges of 0.45 - 0.55 and 0.85 - 0.90 for roadheaders and TBMs respectively.

$$ICR = k \times \frac{P}{SEopt}$$
(8)

where

ICR = instantaneous cutting rate (m³/h),
 SE_{opt} = optimum specific energy (kWh/m³), and
 k = energy transfer co-efficient of mechanical miner utilized.

Copur et al. (1997, 1998) relates cutting rate with UCS based on available field performance data for different types of roadheaders at different geological conditions. They stated that if power and weight of roadheaders were considered together, in addition to UCS, the cutting rate predictions would be more realistic. The predictive equations for transverse roadheaders are proposed as follows:

$$RPI = (P \times W) / UCS$$
(9)

$$ICR = 27.511 \times e^{0.0023 \times RPI}$$
(10)

where

ICR = instantaneous cutting rate (m³/hr)
RPI = roadheader penetration index,
W = roadheader weight (tonne),
P = Cutter head power (kw), and
UCS = uniaxial compressive strength (MPa).

Ebrahimabadi et al.(2011) proposed rock mass brittleness index (RMBI) in-order to investigate the influence of intact and rock mass properties on roadheaders performance. Performance predictor model between instantaneous cutting rate (ICR) and RMBIwas established through regression analysis with R² value of 0.92 (Karpuz, 1990; Kirsten, 1982). The predictive equations are as follows:

$$RMBI = e^{(\sigma_c/\sigma_t)} \times (RQD/100)^3$$
(11)

$$ICR = 30.75 \times (RMBI)^{0.23}$$
 (12)

where

RMBI = rock mass brittleness index, σ_c = uniaxial compressive strength of rock (MPa), σ_t = Brazilian tensile strength of rock (MPa), andRQD= rock quality designation of the rock mass (%).

Deployment of a machine depends on its performance prediction and expected economics. Till date no system is available for the performance prediction of continuous miner. Mine planners are using prediction formula available for the road header while deciding the application of continuous miner. From the above review, a host of parameters is found influencing the performance of a rock cutting machines similar to roadheader. Thus, some of these parameters are accepted to develop the prediction models for continuous miner. So, to observe the cutting performance of the continuous miner, it is decided to collect the data pertaining to rock, machine and application parameters from the mine as proposed by different researchers. Thus, the data measured in the field is the measured instantaneous cutting rate (MICR) and the data collection in the field includes the following parameters:

- Specifications of the Machine: Machine weight (W), cutter head power (P), bit type, size, shape, allocation of bits on the cutter head and capacity of the backup system.
- Rock and rock mass properties: UCS, BTS and RQD.

3. EXPERIMENTAL WORK

Field investigations are conducted at the continuous miner faces of Indian underground coal. The detailed specifications of the continuous miners are given in Table 3.

Specification	CAT-CM345		
Length, width and Height (m)	11.2, 3.17 and 1.829		
Weight (tonne)	74.8		
Cutter drum diameter (mm)	1118		
Cutter-head power (kW/HP)	372/500		
No. of picks	66		
Rotating speed (rpm)	45		
Max. mining height (m)	4.623		
Min. mining height (m)	2.337		

Table 3 - Specifications of the CAT continuous miners

Table 4 - Rock properties and measured instantaneous cutting rates for all cutting cases

S.No.	UCS(MPa)	BTS(MPa)	RQD(%)	MICR(tonne/h)
1	16.2	1.9	25	788.8
2	22.6	2.4	21	598.4
3	24.1	2.7	28	544
4	24.7	2.8	24	462.4
5	25.1	3.2	28	462.4
6	21.8	2.3	25	666.4
7	16.2	1.9	21	788.8
8	24.7	3.2	24	544
9	21.8	2.3	21	652.8
10	20.4	2.1	25	680
11	23.9	2.6	24	571.2
12	23.9	3.2	24	571.2
13	20.4	2.1	21	707.2
14	16.2	1.9	25	775.2
15	20.4	2.7	25	666.4
16	20.4	1.9	28	666.4
17	20.4	2.1	21	680
18	15.7	2.4	24	802.4
19	20.4	2.1	25	666.4

Notations: UCS – uniaxial compressive strength; BTS – Brazilian tensile strength; MICR – measured instantaneous cutting rates

Performance of the machine is observed for 19 different faces. The Instantaneous cutting rates measured for a machine having its cutter-head power (372kW) and weight (74.8 tonne) at different cutting cases with their properties at respective cutting rates, are shown in Table 4.

It can be seen from the Table 4, that in Jhanjra Colliery the continuous miner is subjected to operate in the coal with a variation in UCS ranging from 14.7MPa to 26.4MPa, in BTS ranging from 1.5MPa to 4.7MPa and with RQD ranging from 16% to 40%.

Onsite core drilling and corresponding determination of geotechnical properties in respect of UCS, BTS and RQD are carried out by the mine authority. The data pertaining to the same are presented in the Table 4.

After establishing the database the instantaneous cutting rates are calculated using relation given by different researchers. Different researchers have proposed a number of models to predict the instantaneous cutting rate of cutting machines (mostly roadheader). In-order to estimate the instantaneous cutting rates, it is required to calculate the respective indices as considered in the prediction of various researchers namely,Bilgin et, al. (Rock Mass Cuttability Index - RMCI), and Copur et, al. (Roadheader Penetration Index - RPI). The instantaneous cutting rates, for 19 different cases, are calculated based on the proposed models of Bilgin et.al. (1988), Gehring (1989) and Copur et al. (1997) and are named as BICR, GICR and CICR respectively (Table 5). Gehring's instantaneous cutting rate (GICR) is calculated directly from the Eqn. (1) using uniaxial compressive strength (UCS), Copur predicted instantaneous cutting rate (CICR) using roadheader penetration index (RPI) and given by Eqn. (5), Bilgin predicted instantaneous cutting rate (BICR) using the rock mass cuttability index (RMCI) and given by Eqn. (3). The expected production from these indices are given in Table 5.

S.No.	MICR	RPI	RMCI	BICR	GICR	CICR
5.INO.	(tonne/h)			(tonne/h)	(tonne/h)	(tonne/h)
1	788.8	1717.6	6.43	118	82	Outlier
2	598.4	1231.2	7.98	113	63	467
3	544	1154.6	10.31	107	60	392
4	462.4	1126.5	9.54	109	59	367
5	462.4	1108.6	10.74	105	58	352
6	666.4	1276.4	8.65	111	65	518
7	788.8	1717.6	5.72	120	82	Outlier
8	544	1126.5	9.54	109	59	367
9	652.8	1276.4	7.70	114	65	518
10	680	1364.0	8.10	113	68	634
11	571.2	1164.3	9.23	110	60	400
12	571.2	1164.3	9.23	110	60	400
13	707.2	1364.0	7.21	116	68	634
14	775.2	1717.6	6.43	118	82	Outlier
15	666.4	1364.0	8.10	113	68	634
16	666.4	1364.0	8.73	111	68	634
17	680	1364.0	7.21	116	68	634
18	802.4	1772.3	6.06	119	84	Outlier
19	666.4	1364.0	8.10	113	68	634

Table 5 - RPI, RMCI, BICR, GICR and CICR calculated from respective Indices

The instantaneous cutting rates of CAT-CM345 calculated using the prediction equations are now correlated with the measured instantaneous cutting rates to predict the Machine performance. All the predicted instantaneous cutting rates are found in closely correlated with the measured instantaneous cutting rates (MICR) (Fig. 2). A summary of the influential parameters used in these indices are enumerated in Table 6.

Prediction model	Rock properties	Geological condition	Machine parameter	Co-efficient of determination (R ²)
Gehring (1989)	UCS	Not considered	Not considered	0.865
Copur et, al (1997)	UCS	Not considered	Power, Weight	0.742
Bilgin et al (1996)	UCS	RQD	Power	0.871

Table 6 - Performance predictions and their respective properties considerations

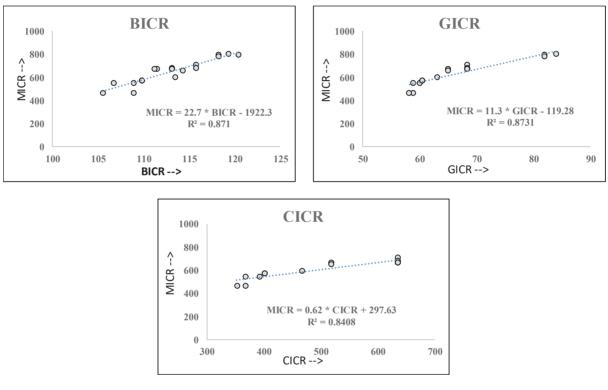


Figure 2 - Relationship between predictive indices BICR, GICR, CICR with cutting rate

4. DEVELOPMENT OF NEW CUTTABILITY INDEX

Based on the literature review the instantaneous cutting rate is found depended on many influencing parameters. Some of these parameters are also measured for each monitoring cases and bivariate analysis is carried out to check their influence.

It is found that MICR is inversely varying with the UCS (Uniaxial Compressive Strength) (Figure 3). The correlation between UCS with MICR is good ($R^2 = 0.844$). Similarly, MICR is also inversely varying with the BTS (Brazilian Tensile Strength) (Figure 4). The correlation between BTS with MICR holds good ($R^2 = 0.65$).

Considering this, a composite Continuous Miner Cuttability Index (CMCI) is proposed, in which the influence of UCS, BTS, RQD, Machine power and Machine weight are considered. The proposed CMCI model is -

$$CMCI = (P \times W) / ((0.5 \times UCS \times BTS) \times (RQD/100)^{(1/3)})$$
(13)

where

CMCI = continuous miner cuttability index,

P = power of machine (kW),

W = weight of the machine (tonne)

UCS = uniaxial compressive strength (MPa),

BTS = Brazilian tensile strength (MPa), and

RQD = rock quality designation.

The cuttability index is calculated and correlated with the measured instantaneous cutting rates (MICR).

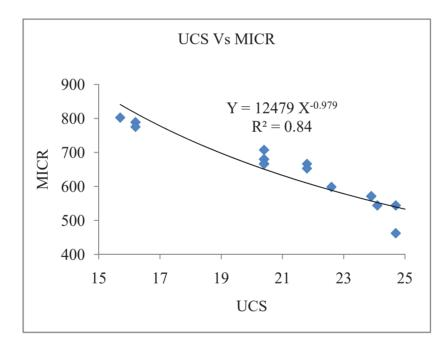


Figure 3 - Influence of compressive strength of rock on MICR

The continuous miner cuttability index (CMCI) calculated based on Eqs. 13 for 19 observed cases are correlated with the measured instantaneous cutting rates (MICR). The bivariate regression analysis is established with an index of determination of 0.84. The established predictor equation is presented in Equation 14. Hence, the developed statistical model for proposed predicted instantaneous cutting rate (PICR) based on the CMCI is:

$$PICR = 18.74 \times CMCI^{0.47} \tag{14}$$

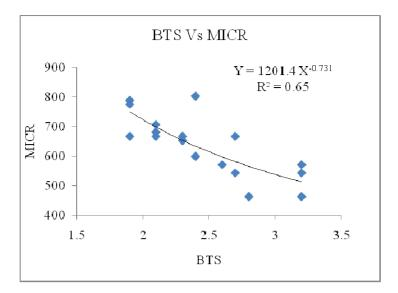


Figure 4 - Influence of tensile strength of rock on MICR

The above mentioned PICR is developed based on 19 different cutting cases. The PICR is predicting instantaneous cutting rate within a range of 0.2% to 17.6 % accuracy within its developed data set. Thus, to check the applicability of the developed model, it is tested with additional two different cutting cases which are not included in the development of the prediction equation. The geo-technical and machine operation and MICR data pertaining to these cutting cases as well as the calculated CMCI and PICR are given in Table 8.

S.No.	CMCI	MICR(tonne/h)
1	2870.071	788.8
2	1726.163	598.4
3	1307.297	544
4	1294.839	462.4
5	1059.087	462.4
6	1761.882	666.4
7	3041.815	788.8
8	1132.984	544
9	1867.313	652.8
10	2062.11	680
11	1441.118	571.2
12	1170.908	571.2
13	2185.506	707.2
14	2870.071	775.2
15	1603.863	666.4
16	2194.681	666.4
17	2185.506	680
18	2376.621	802.4
19	2062.11	666.4

Table 7 - Calculated continuous miner cuttability index (CMCI)

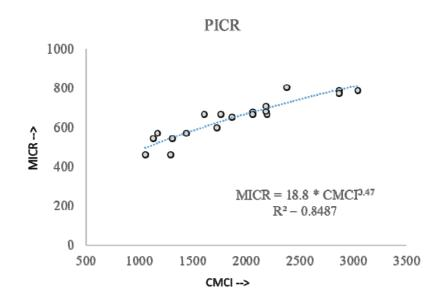


Figure 5 - Relation between CMCI and MICR

S.No.	UCS	BTS	RQD	MICR	Power	W	CMCI	PICR	%
5.INO.	(MPa)	(MPa)	(%)	(tonne/h)	(kW)	(tonne)		(tonne/h)	error
20	20.4	2.2	25	680	372	74.8	1968	664	2.30
21	23.9	2.5	24	570	372	74.8	1499	584	-2.54
22	22.6	2.5	21	590	372	74.8	1657	613	-3.85
23	21.8	2.1	21	670	372	74.8	2045	676	-0.95
24	24.7	2.8	24	515	372	74.8	1295	546	-5.95

Table 8 - Calculated CMCI with additional two cutting cases

The percentage variation of the MICR and the PICR of these five cutting cases are found to below 7%. These accuracies are found within the range of accuracy observed during the model development.

The proposed continuous miner cuttability index model (CMCI) is a useful tool to predict the instantaneous cutting rates (PICR). This small exercise will allow the production planner to schedule its transportation system, rock bolting system, machine allocation and material winding system. This tool will also help the mines to choose the suitable continuous miner models for deploying at the mines.

However, this present model is developed from a limited case studies. Especially, the variations in the machine parameters are not tested due to lack of availability of the other types of continuous miners. The similar studies on the other models of continuous miner may be carried out in future for modifying the statistical constants.

5. CONCLUSIONS

Continuous miner is becoming popular as underground coal cutting machine. The performance of the continuous miner can be modelled through the cutability indices. Performance of a continuous miner is monitored at underground faces to observe the cutter head-rock interaction. As the

continuous miner is resembled to road header, the cuttability indices available for the performance prediction of roadheader are tried.

The correlation between Measured Instantaneous Cutting Rates and the calculated Instantaneous cutting rates using Gehring, Bilgin and Copur predictions are showing acceptable relation. However, their proposed prediction models for instantaneous cutting rate for road headers are not matching with the performance of continuous miner. This may be attribute by the weak strength properties of the coal, which is different from the hard rock excavation system.

Dependency of individual influencing parameters are tested with the instantaneous cutting rates for the measured cases and it has been found that instantaneous cutting rate is inversely proportional to UCS, BTS with acceptable correlation, however it shows poor correlation for RQD.

A new continuous miner cuttability index is developed using rock property (UCS and BTS) and rock-mass property (RQD) and machine properties (power and weight). The CMCI is developed using a set of 19 dataset to generate a predictive model for performance prediction of continuous miner in case of coal mining application. The developed CMCI model is correlated with the measured continuous miner performance and a statistical model is proposed for predictive instantaneous cutting rate (PICR). The developed PICR is tested for its applicability in case of five new dataset and the results are found to be within an acceptable accuracy.

References

- Bilgin, N., Seyrek, T. and Shahria, K. (1988). Golden Horn Clean up Contributes Valuable Data, Tunnels and Tunneling, pp.41-44.
- Copur, H., Rostami, J., Ozdemir, L. and Bilgin,N. (1997). Studies on performance prediction of roadheaders based on field data in mining and tunneling projects, Proceedings of the 4th International Symposium on Mine Mechanization and Automation, Australia, Brisbane A4-1–A4-7.
- Copur, H., Ozdemir, L. and Rostami, J. (1998). Roadheader applications in mining and tunneling, Mining Engineering, Vol.50, pp. 38–42.
- Dey, K. (1999). Performance Analysis of Continuous Surface Miner in Indian Surface Coal Mine A case Study, Unpublished M. Tech. Dissertation submitted to Indian School of Mines, Dhanbad, pp. 1-40.
- Dey, K and Ghosh A. K. (2008). Predicting cuttability with surface miners A Rock mass Classification Approach, Journal of Mines, Metals and Fuels, Vol.56, No.5 & 6, May June, pp.85-92.
- Dey, K. and Ghosh, A. K. (2009).Selecting a surface miner an algorithm, Journal of Mines, Metals and Fuels, Vol. 57, No. 9, pp.282-287.
- Dey, K. and Ghose, A. K. (2010). Predicting performance of surface miner using artificial neural network, Journal of Mines Metals and Fuels, Vol.58, No.10, pp.207-211.
- Dey, K. and Ghosh, A. K. (2011).Review of cuttability indices and anew rock mass classification approach for selection of surface miners, Rock Mech. Rock Engg., Vol.44, No.5, pp.601-611.
- Ebrahimabadi, A., Goshtasbi, K., Shahriar, K., Cherghi and Seifabad M. (2011). A model to predict the performance of roadheaders based on rock mass brittleness index Journal of the South African Institute of Mining and Metallurgy, Vol.111, No.5, pp.355-364.

- Eskikaya, S. and Tuncdemir, H. (2007). A handy tool for every type of tunneling roadheader, Journal of Mines, Metals & Fuels, Vol.55, No.12, pp.524–538.
- Farmer, I. W. and Glossop, N. H. (1980). Mechanics of disc cutter penetration, Tunnels and Tunneling, Vol.12., No.6, pp.22-25.
- Farmer, I. W. (1986). Energy based rock characterization, Int. Proc. Symp. Application of Rock Characterization Techniques in Mine Design, Ed. Karamis M., AIME, Littleton, pp.17–23.
- Franklin, J. A. Broch, E. and Walton, G. (1971). Logging the mechanical character of rock, Trans. of Institute of Mining and Metallurgy, Sec-A, pp.1-9.
- Gehring, K. H. (1992). Evaluation of cutting performance for VASM, Internal Report BBV, 1992-08-04, P102.
- Hedjigeorgiu, J. and Scoble, M. J. (1990). Ground characterisation for assessment of ease of excavation, mine planning and equipment selection, Editor: Singhal and Vavra, Balkema, pp.323-331.
- Karpuz, C. (1990). A classification system for excavation of surface coal measures, Mining Science and Technology, No.11, pp.157–163.
- Kirsten, H. A. D. (1982). A classification system for excavation in natural material, Civil Engineering in South Africa, pp.293-307.
- Minty, E. J. and Kearns, G. K. (1983).Rock massworkability, Collected Case Studies in Engineering Geology, Hydrogeology and Environmental Geology, Editors Knight, M. J. Minty E. J. and Smith R. B. Special Publication Geological Society of Australia, No.11, pp. 9-81.
- Mukerjee, Sourav and Pahari, Deb Prakash (2019). Underground and opencast coal mining methods in India: A comparative assessment, Space and Culture, India, Vol.7, No.1, pp.39-55.
- Pettifer, G. S. and Fookes, P. G. (1994). A Revision of the graphical method for assessing the excavatability of rock, Quarterly Journal of Engineering Geology, Vol.27, pp.145–164.
- Rostami, J., Ozdemir, L. and Neil, D. M. (1994). Roadheaders performance optimization for mining and civil construction,Proc. of 13thAnnual Technical Conference, Institute of Shaft Drilling Technology (ISDT), Las Vegas, Nevada, April 18-21,
- Roxborough, F. F. (1987). The role of some basic rock properties in assessing cuttability, Proc. of Seminar on Tunnels, Wholly Engineered Structures, Sydney, I. E. Aust./ AFCC, April, p.122.
- Scoble, M. J. and Muftuoglu, Y. V. (1984). Derivation of a diggability index for surface mine equipment selection, Mining Science and Technology, Vol.1, pp.305-322.
- Sen, P., Pathak, K. and Dey, K. (2000). Performance analysis of continuous surface miner in Indian surface coal mine – a case study, Surface Mining (Braunkohle and other material), Vol.52, No.4, pp.371-376.
- Singh, R. N., Denby, B., Egretli, I. and Pathon, A. G. (1986). Assessment of ground rippability in opencast mining operations, Mining Departmental Magazine, University of Nottingham, Vol.38, pp.21-34.
- UdayKumar,C. (2015).Performance analysis of continuous miner a case study, unpublished M. Tech. Dissertation, IIT Kharagpur, pp.12-38.
- Weaver, J. M. (1975). Geological factors significant in the assessment of rippability, Civil Engineering in South Africa, Vol.17, pp.313-316.
- World Coal Association (2014). Coal facts, World coal Organisation (2014) Observed April 13, 2015, <u>https://www.worldcoal.org/</u>.